

UniversalReporter

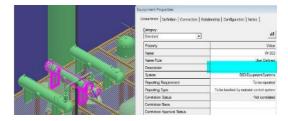
Use Case 3: Update Smart 3D equipment data

CHALLENGE

Data is stored in different locations/departments each having the ownership of parts of the data. Data must be imported in a controlled process to the Smart 3D application.

WORKFLOW STEPS

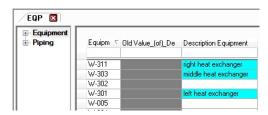
1. Extract data from Smart 3D using 3D ReportAdapter



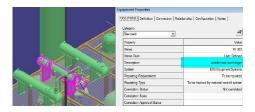
2. Receive Excel report from other department, including additional information



3. Import additional data from the Excel sheet to UniversalReporter



4. Write imported data back to Smart 3D



SOLUTION

- UniversalReporter allows importing of external data available in the familiar Microsoft Excel interface; the data can be from any other application or build up manually
- In addition **UniversalReporter** is able to creates its own Excel reports, to allow persons not having access to Smart 3D to enhance and change 3D data

About CAXperts

Our mission is to improve the productivity of our clients by simplifying key tasks and processes. To achieve this we use our detailed knowledge of engineering systems and work processes to deliver engineered efficiency. Learn more at www.caxperts.com

Contact & information:

CAXperts GmbH Carl-Zeiss-Ring 4 P.: +49 89 96 97 72 0 85737 Ismaning -

Carl-Zeiss-Ring 4 www.caxperts.com/ur 85737 Ismaning – Germany info@caxperts.com

